BALLSLIDE™ BATTEN CAR SYSTEMS







Captive ball bearings





Use existing mast luff groove





Quick release batten car models





Flexible solutions

Ball joint articulation

BALLSLIDE BATTEN CAR SYSTEMS

QUICK, EASY AND RELIABLE

Ronstan's Ballslide™ system makes raising and lowering the mainsail quick and easy. Recirculating captive ball bearings ensure free running performance, and since the cars use the existing luff groove of the mast there is no need to install a track.

Compatibility

With a complete range of car profiles and feet there is a Ballslide solution for most available mast profiles and luff groove shapes on boats up to 18m (60ft). See page 144 for car and feet details. Selection tables and specification sheets can be downloaded at www.ronstan.com.

Performance

(iii) Ballslide™ cars run on twin races of recirculating ball bearings specifically designed and oriented for compression loads. Hoisting and dropping the mainsail has never been easier! Ball joint links for batten receptacles and quick release pins for intermediate cars are configured to minimise the distance from mast to mainsail luff.

Convenience

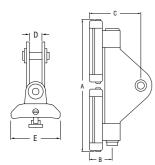
Ballslide™ cars are easily loaded, and just as easily removed from the luff groove of the mast. Larger boats using the Series 8 system may opt for cars with quick release ball joints for the batten receptacles to facilitate initial setup or removal of larger mainsails.

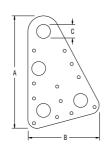
SERIES 6
















Refer to page 144 and the SUPPORT tab at www.ronstan.com for additional details regarding cars and feet installation information.

Refer to the SUPPORT tab at www.ronstan.com for assistance in specifying system requirements and schematic diagrams.

PRODUCT No.	DESCRIPTION	A mm	B mm	C mm	D mm	E mm	WEIGHT g	A in	B in	C in	D in	E in	WEIGHT oz
Series 6 🕕													
RC00010	Headboard plates (pair)	188.0	119	23.0	-	-	173	7 13/32	411/16	29/32	-	-	6.1
RC20101	Replacement Ballslide™ feet kit, suits RC261xx cars, includes one pair of each size narrow feet N1-N7	=	-	-	-	-	1	-	-	-	-	-	0.1
RC20102	Replacement Ballslide™ feet kit, suits RC263xx cars, includes one pair of each size narrow feet N8 & N9	=	-	-	-	-	1	-	=	=	=	-	0.1
RC20111	Ballslide™ wide feet (pair), with s/s screws & washers, suits RC264xx cars	13.0	20	10.3	-	-	14	1/2	25/32	13/32	-	-	0.5
RC20112	Ballslide™ wide feet (pair), with s/s screws & washers, suits RC264xx cars	13.7	20	11.4	-	-	14	17/32	25/32	7/16	-	-	0.5
RC20113	Ballslide™ wide feet (pair), with s/s screws & washers, suits RC264xx cars	13.7	20	11.0	-	-	14	17/32	25/32	7/16	-	-	0.5
RC20114	Ballslide™ wide feet (pair), with s/s screws & washers, suits RC264xx cars	13.7	20	11.5	-	-	14	17/32	25/32	7/16	-	-	0.5
RC20115	Ballslide™ wide feet (pair), with s/s screws & washers, suits RC264xx cars	12.8	20	10.5	-	-	14	1/2	25/32	13/32	-	-	0.5
RC20116	Ballslide™ wide feet (pair), with s/s screws & washers, suits RC264xx cars	8.8	16	6.6	-	-	6	11/32	5/8	1/4	-	-	0.2
RC20118	Ballslide™ wide feet (pair), with s/s screws & washers, suits RC264xx cars	8.8	16	7.6	-	-	6	11/32	5/8	5/16	-	-	0.2
RC20119	Ballslide™ feet (pair), with s/s screws & washers, suits RC264xx cars	9.8	20	9.9	-	-	10	3/8	25/32	3/8	-	-	0.3
RC26160	Headboard car, incl. RC20101 narrow feet set	160.0	23	62.0	12	41	280	6 5/16	29/32	27/16	15/32	1 5/8	9.9
RC26360	Headboard car, incl. RC20102 narrow feet set	160.0	23	62.0	12	41	280	6 5/16	29/32	27/16	15/32	1 5/8	9.9
RC26460	Headboard car, suits wide feet (not included)	160.0	23	62.0	12	41	280	6 5/16	29/32	27/16	15/32	1 5/8	9.9
Spare Parts													
581002	Ball bearing, acetal, 6.35mm (1/4") diameter	-	-	-	-	-	1	-	-	-	-	-	0.1



SERIES 6



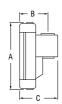
















Refer to page 144 and the SUPPORT tab at www.ronstan.com for additional details regarding cars and feet.

- Refer to the SUPPORT tab at www.ronstan.com for assistance in specifying system requirements and schematic diagrams.
- ⚠ Monohulls to 12m (40ft) or sail area 38m² (409ft²).
- ⚠ Multihulls to 9m (30ft) or sail area 30m² (323ft²).

		A	В	C	D	E	WEIGHT	A	В	C	D	E	WEIGHT
PRODUCT No.	DESCRIPTION	mm	mm	mm	mm	mm	g	in	in	in	in	in	0Z
Series 6 🜐													
RC26163	Intermediate car, incl. RC20101 narrow feet set	55	23	31	18	41	50	2 5/32	29/32	1 7/32	23/32	1 5/8	1.8
RC26166	Batten car, incl. RC20101 narrow feet set	68	23	31	-	41	65	2 11/16	29/32	1 7/32	-	1 5/8	2.3
RC26181	End stop, plastic	68	33	-	-	-	11	2 11/16	1 5/16	-	-	-	0.4
RC26363	Intermediate car, incl. RC20102 narrow feet set	55	23	31	18	41	50	2 5/32	29/32	1 7/32	23/32	1 5/8	1.8
RC26366	Batten car, incl. RC20102 narrow feet set	68	23	31	-	41	65	2 11/16	29/32	1 7/32	-	1 5/8	2.3
RC26463	Intermediate car, suits wide feet (not included)	55	23	31	18	41	50	2 5/32	29/32	1 7/32	23/32	1 5/8	1.8
RC26466	Batten car, suits wide feet (not included)	68	23	31	-	41	65	2 11/16	29/32	1 7/32	-	1 5/8	2.3
Spare Parts													
601372	Replacement pin for RC26163, RC26363, RC26463	-	-	-	-	-	5	-	-	-	-	-	0.2
RC00021	Replacement bush for RC26163, RC26363, RC26463	-	-	-	-	-	1	-	-	-	-	-	0.1

142

SERIES 8





WFIGHT WEIGHT В C D Ε PRODUCT No. DESCRIPTION mm mm mm mm mm ΟZ Series 8 @ RC00010 Headboard plates (pair) 188 119 23 173 7 13/32 411/16 29/32 6.1 Replacement Ballslide™ feet kit, suits RC281xx cars, includes one pair of each size narrow feet N1-N7 RC20101 0.1 1 RC20130 Ballslide™ wide feet (pair), suits RC284xx cars 22 17/32 13.3 24.0 114 15/16 7/16 0.8 23.0 20 0.7 RC20131 Ballslide™ wide feet (pair), suits RC284xx cars 11.6 11.8 15/32 29/32 15/32 RC20135 Ballslide™ wide feet (pair), suits RC284xx cars 12.5 24.0 10.5 22 1/2 15/16 13/32 0.8 Headboard car, incl. RC20101 narrow feet set 16.5 51 RC28160 214 30 75 520 8 7/16 13/16 2 15/16 21/32 18.3 Headboard car, incl. RC20101 narrow feet set RC28161 290 30 75 16.5 51 750 11 7/16 13/16 2 15/16 21/32 26.5 RC28460 Headboard car, suits wide feet (not included) 214 30 75 16.5 51 87/16 13/16 18.3 75 51 750 2 15/16 RC28461 Headboard car, suits wide feet (not included) 30 1 3/16 21/32 290 16.5 117/16 26.5 **Spare Parts** 581004 Ball bearing, acetal, 8.00mm (0.315") diameter 0.1

























- Refer to page 144 and the SUPPORT tab at www.ronstan.com for additional details regarding cars and feet.
- Refer to the SUPPORT tab at www.ronstan.com for assistance in specifying system requirements and schematic diagrams.
- Long cars: Monohulls to 18m (60ft) or sail area 60m² (646ft²).
- Long cars: Multihulls to 13m (43ft) or sail area 48m² (517ft²).
- Short cars: Monohulls to 16m (53ft) or sail area 53m² (570ft²).
- Short cars: Multihulls to 11m (36ft) or sail area 42m² (452ft²).

PRODUCT No.	DESCRIPTION	A mm	B mm	C mm	D mm	E mm	WEIGHT g	A in	B in	C in	D in	E in	WEIGHT
Series 8 (B)	DESCRIPTION						9					•••	02
RC28163	Intermediate car, incl. RC20101 narrow feet set	76.0	30.0	37.0	18	51	115	3	1 3/16	1 15/32	23/32	2	4.1
RC28166	Batten car, incl. RC20101 narrow feet set	92.0	30.0	37.0	-	51	140	3 5/8	1 3/16	1 15/32	-	2	4.9
RC28169	Quick release batten car, incl. RC20101 narrow feet set	105.0	30.0	37.0	-	51	220	41/8	1 3/16	1 15/32	-	2	7.8
RC28181	End stop	54.0	45.0	-	-	-	35	2 1/8	1 25/32	-	-	-	1.2
RC28463	Intermediate car, suits wide feet (not included)	76.0	30.0	37.0	18	51	115	3	1 3/16	1 15/32	23/32	2	4.1
RC28466	Batten car, suits wide feet (not included)	92.0	30.0	37.0	-	51	140	3 5/8	1 3/16	1 15/32	-	2	4.9
RC28469	Quick release batten car, suits wide feet (not included)	105.0	30.0	37.0	-	51	220	41/8	1 3/16	1 15/32	-	2	7.8
Spare Parts													
601372	Replacement pin for RC28163, RC28463	-	-	-	-	-	5	-	-	-	-	-	0.2
RC00021	Replacement bush for RC28163, RC28463	-	-	-	-	-	1	-	-	-	-	-	0.1

BATTEN CAR SYSTEMS



BALLSLIDE™ SYSTEM

CAR/FOOT IDENTIFICATION & REPLACEMENT PARTS

	NARROW F	FOOT CARS	WIDE FOOT CARS								
	Foot identification number	Series 6 - 41mm (1 5/8") wide Series 8 - 51mm (2") wide									
SERIES 6 (1) Car PRODUCT No.	RC261XX Includes 2 x foot sets (N1 to N7), and 2 x screws.	RC264XX Feet not included. Order separately, 1 pair required per car - see below.									
	N3 - - N4		Order separatel Includes washe			r-/					
REPLACEMENT FOOT SET	N2 0 N6 N7 0 N5 RC20101 Includes 2 x foot sets, and 2 x screws.	RC20102 Includes 2 x foot sets, and 2 x screws.	Foot PRODUCT No. RC20111 RC20112 RC20113 RC20114 RC20115 RC20116 RC20118 RC20119	A mm 13.0 13.7 13.7 13.7 12.8 8.8 8.8 9.8	B mm 20.0 20.0 20.0 20.0 20.0 20.0 16.0 16.0 20.0	C mm 10.4 11.4 11.0 11.5 10.5 6.6 7.6 10.0	A in 1/2 17/32 17/32 17/32 1/2 11/32 11/32 12/32	B in 25/32 25/32 25/32 25/32 25/32 5/8 5/8 25/32	C in 13/32 7/16 7/16 7/16 13/32 1/4 5/16 13/32		
REPLACEMENT BALL	581002 6.35mm (1/4") diameter	581002 6.35mm (0.25in) diameter		6.35	581 5mm (0.2	002 5in) diame	ter				
SERIES 8 (1) Car PRODUCT No.	RC281XX Includes 2 x foot sets (N1 to N7), and 2 x screws.			Feet not 1 pair re	RC28 included quired pe	34XX Order seper car - see	arately, below.				
REPLACEMENT FOOT SET	N3 0 N4 N2 0 N6 N7 0 N5 RC20101 Includes 2 x foot sets, and 2 x screws.		Order separatel Includes washe Foot PRODUCT No. RC20130 RC20131	A mm 13.3 11.6	B mm 24.0 23.0	C mm 11.4 11.8	A in 17/32 15/32	B in 15/16 29/32	C in 7/16		
REPLACEMENT BALL	581004 8.00mm (0.315in) diameter		RC20135	12.5 8.00	24.0 581 mm (0.31	10.5 004 (5in) diame	1/2 eter	15/16	13/32		

TRACK & CAR SYSTEM

TRACK MOUNTING SLUGS & FIXING PLATES







				Δ.	В	С		В	C
PRODUCT No.	BATTEN TRACK SUITED	STYLE	FASTENING	A mm	mm	mm	in	in	in
RC00310*	Series 19	Narrow	M5 countersunk (included)	3.7	9.4	13.5	5/32	3/8	17/32
RC00312	Series 19	Narrow	M5 countersunk (included)	2.8	7.6	12.6	1/8	5/16	1/2
RC00315*	Series 19	Narrow	M5 countersunk (included)	4.6	12.7	16.0	3/16	1/2	5/8
RC00316	Series 19	Narrow	M5 countersunk (included)	3.6	11.0	15.0	5/32	7/16	19/32
RC00321	Series 19	Wide	M5 countersunk (included)	11.8	19.9	13.0	15/32	25/32	1/2
RC00322	Series 19	Wide	M5 countersunk (included)	13.5	21.0	13.0	15/32	27/32	1/2
RC00323	Series 19	Wide	M5 countersunk (included)	8.1	15.0	13.5	5/16	19/32	17/32
RC00370*	Series 19	Fixing plate	M5 countersunk (not included)	25.0	20.0	5.0	1	25/32	3/16
RC00332	Series 22, 26	Narrow	M6 countersunk (included)	3.5	8.3	16.1	1/8	5/16	5/8
RC00333*	Series 22, 26	Narrow	M6 countersunk (included)	4.6	13.0	18.0	3/16	1/2	23/32
RC00341	Series 22, 26	Wide	M6 countersunk (included)	13.6	21.0	15.5	17/32	27/32	5/8
RC00343	Series 22, 26	Wide	M6 countersunk (included)	11.8	19.8	15.5	15/32	25/32	5/8
RC00380*	Series 22, 26	Fixing plate	M6 countersunk (not included)	25.0	20.0	5.0	1	3/4	3/16
RC00360*	Series 30	Wide	M8 countersunk (included)	12.6	22.9	18.0	1/2	29/32	23/32